# The new element OF LUXURY LIVING



## WHERE FINE LIVING HAS A NEW **point of view**









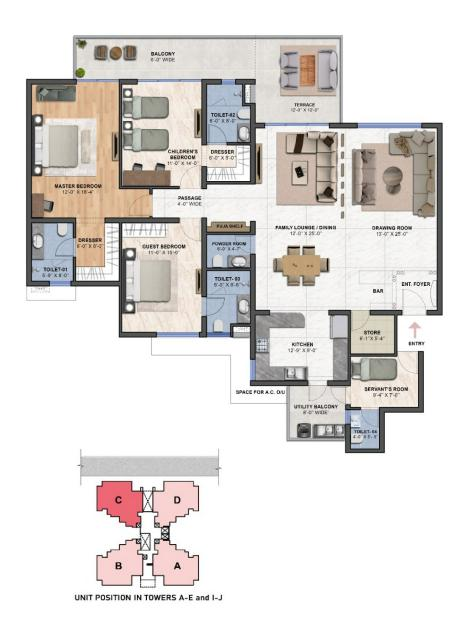
#### **PROJECT HIGHLIGHTS**

ONE OF THE BIGGEST RESIDENTIAL PROJECT IN MOHALI WITH A TRULY GRAND COMMANDING FRONTAGE | STRATEGICALLY LOCATED ON THE BUSTLING INTERNATIONAL AIRPORT ROAD | ADJOINING TO THE GMADA LEISURE VALLEY | ONE OF LARGEST CLUB HOUSE OF THE REGION WITH WORLD CLASS FACILITIES AND AMENITIES | ADJOINING UPCOMING COMMERCIAL PROJECT MEDALLION EDGE WITH MARRIOTT INTERNATIONAL | AMIDST THE MOST THRIVING NEIGHBOURHOOD WITH THE FINEST OPTIONS IN RETAIL AND COMMERCIAL DEVELOPMENTS, SCHOOLS, BUSTLING OFFICE HUBS, HOSPITALS, COLLEGES AND WORLD CLASS RECREATIONAL OPTIONS.

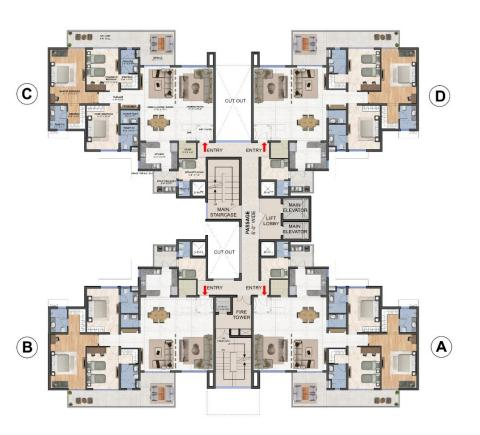
### **SITE PLAN**

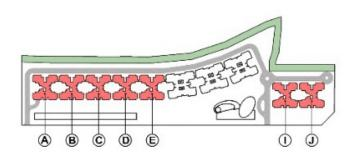


#### UNIT TYPE - 01 3 BED ROOM + 4 TOILET + UTILITY



#### TOWERS A-E AND I-J (TYPE -02) 3 BED ROOM + 4 TOILET + UTILITY



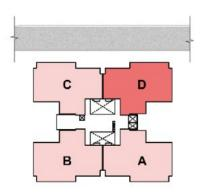


TOWERS POSITION ON SITE

#### **UNIT TYPE - 02**

#### 4 BED ROOM + 5 TOILET + UTILITY

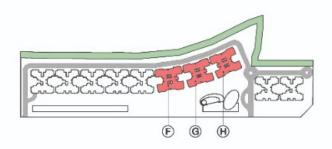




UNIT POSITION IN TOWERS F-H

#### **TOWERS F-H** (TYPE -02) 4 BED ROOM + 5 TOILET + UTILITY





TOWERS POSITION ON SITE

#### A Project by



ALL ABOUT YOU